Whats New in SLDS 2019-2020 Interchange



Progress Monitoring (CLIP) & Cross Functional Monitoring



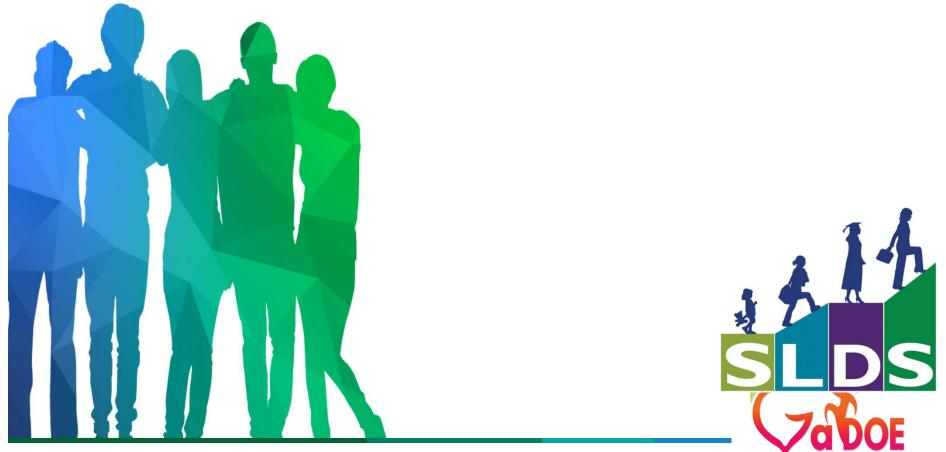


Offering a holistic education to **each and every child** in our state.

ß	Consolidated LEA Improvement Plan (CLIP)
	Home 🖉 CLIP 🚔 SandBox 🔟 Data Dashboard 🗟 Progress Monitoring 🗟 School SIP 🚔 Cross Functional Monitoring
Sch	District : Schley County You are logged in as : District Admi
Se	ected CLIP Option : CLIP Online
Sta	atus : Completed
Sta	arted On: 3/4/2019
	SLDS
	Richard Woods, Georgia's School Superintendent Georgia Department of Education Educating Georgia's Future

	Consolidated LE	A Improvem	ent Plan (CLIP	2)	_
6	Home 🖉 CLIP 🚔 SandBo	x 🔟 Data Dashboard	Progress Monitoring	School SIP	~
() () () () () () () () () ()	hool Year : 019 - 2020 🔻	District :		Cross Functional Monit District Adn	- d5.
S	elected CLIP Option : CLIP On Richard Woods, Georgia's School S		partment of Education <i>Educ</i>	rating Georgia's Future	

Home School Report State View

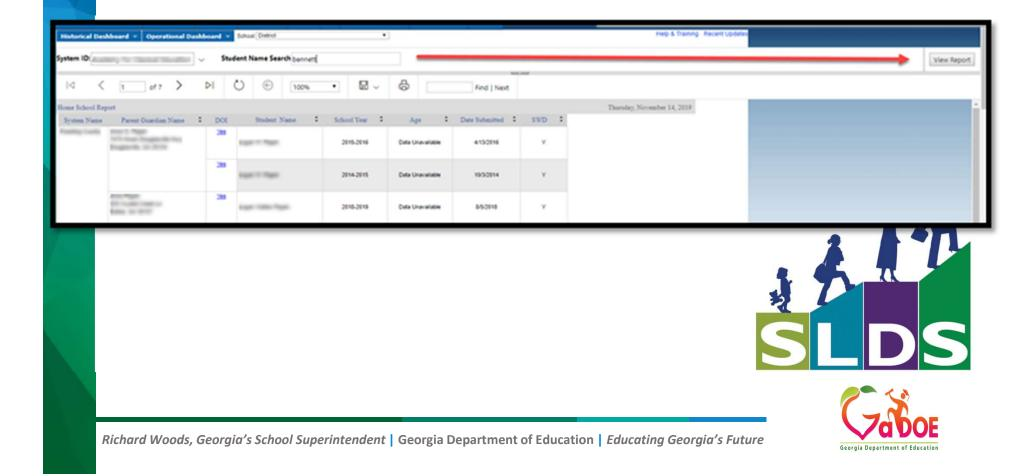


Offering a holistic education to **each and every child** in our state.

istorical Das 1 Operational Dashboard - School: District Assessment	SLDS TRL	Usage R	eports IIS I)ashboard	Growth Model	L A Status	High School Feedba	ack Gifted Eligibility	TestPad	CLIP/SIP
Assessment) Item ID: Schle 2 Home School Report GAVL Enrollment Local Assessment Lexile Scores Student Growth Percentile	SI Dashboard Historical Das	Logout	_	ashboard s	School: District		T			
GAVL Enrollment Local Assessment Lexile Scores Student Growth Percentile	ystem ID: Schle	2 7	Assessment)					Fiscal Year		~
Assessment Lexile Scores Student Growth Percentile			GAVI						11	
Student Growth Percentile			Assessment	-						
Foster Report			Student	75 1						
			Foster Report							

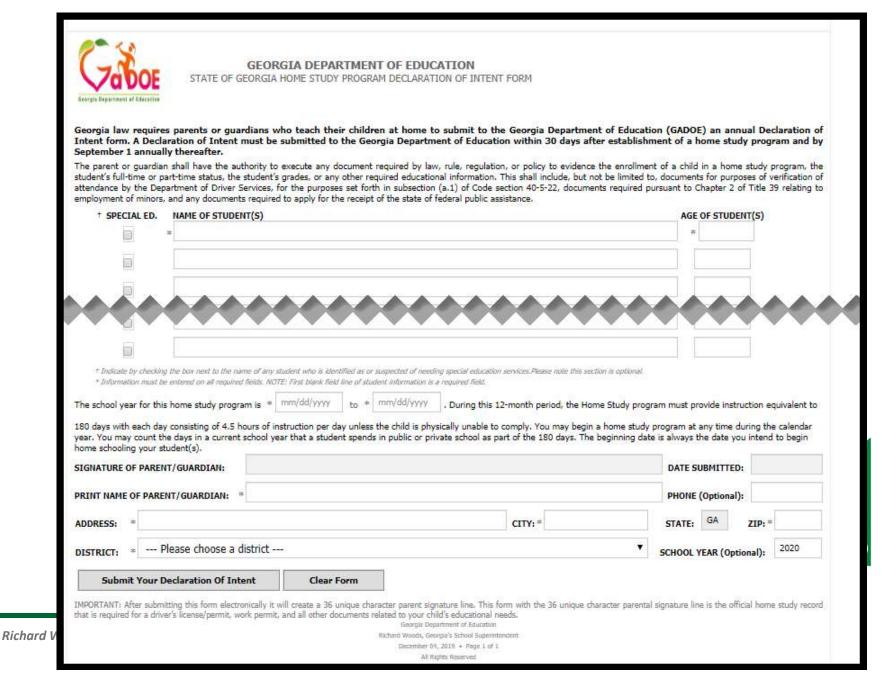
rstem II	Dundee County Student Name Search Logan	
	Pie	ase enter a valid token.
	Richard Woods, Georgia's School Superintendent Georgia Department of Education Educating Georgia's Future	Georgia Department of Education

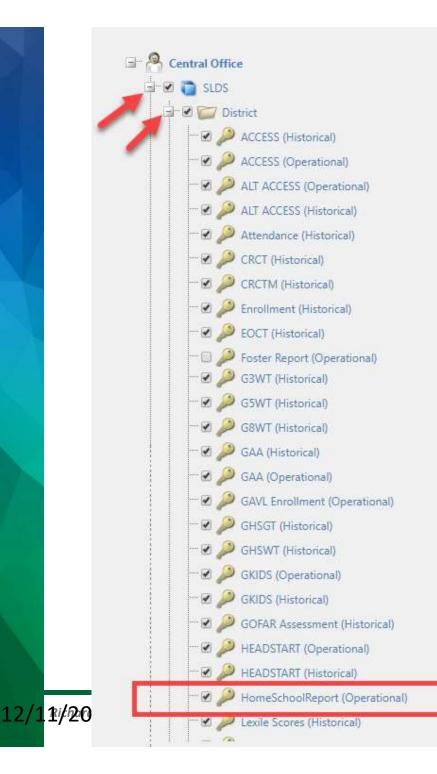
Be aware that you will need to scroll RIGHT even way off the screen to see the View Report button.



4 <	1	of 1	>	\triangleright	C	\odot	100%	۲		₽		Finc
623			GE	ORG	A DEF	PARTM	ENT OF E	DUCATI	ON			
Coorgin Department of	OE	STATE O	F GEORG	IA HON	IE STU	DY PROC	GRAM DECL	ARATIO	OF INTEN	T FORM		
Georgia law requi (GADOE) an annu within 30 days af	al Declaratio	on of Intent	form. A De	claration	of Inten	it must be	submitted to	the Georgia			n	
The parent or guard child in a home stud shall include, but no forth in subsection (dy program, th ot be limited to	e student's fu , documents f	II-time or part for purposes o	t-time sta of verifica	tus, the st tion of att	udent's gra endance by	des, or any othe the Departmen	r required e t of Driver S	ducational inform ervices, for the p	nation. This purposes set		
documents required								any to cmp		no, and any		
†SPEC	IAL ED.	NAME OF STU	DENT(S)					STU	DENT AGE			
	- 8	Stormie Petenbr						-98 99- 200 - 09	13			
		Skielor Petenbri	nk						10			
		Striekor Petenbr	rink						8			
> —									63			
								* *				
								4	17			
	6								1			
								10 10				
† Indicaté b	y placing an 'X' ne	it to the name of a	any student who is	s identified as	s or suspected	d of needing sp	ecial education servi	es. Please note	this section is option	al.		
The school year for instruction equivale begin a home study private school as pa	nt to 180 days / program at a	s with each da	y consisting o g the calenda	of 4.5 hou r year, Y	rs of instri ou may co	uction per dount the day	lay unless the c s in a current s	hild is physic thool year th	ally unable to co at a student spe	omply. You n		
Signature of Parent			d6-4393-9dad-	ab1988c8a	bd7				ted: 08/09/2019			
Print Name of Paren		A. Blue Pete	2011/10/01/25					hone (option	nal):			
Address: 228 Lake	\$17. Shi 1 chillion 2	rive, Ningsland,	OH 31548					School Vot-	(optional): 2020			
District: Californ	county (620)							School Tear		,		
IMPORTANT: After parental signature l your child's educati	line is the offic											
				Gaoraia D	anartman	of Education						
			Richard			of Education hool Superinti	endent					
			05-020		2019 • Pa							
						7.2.02.01010						1

https://www.gadoe.org/Curriculum-Instruction-and-Assessment/Pages/Home-Study-DOI.aspx





Only available with District Level access.

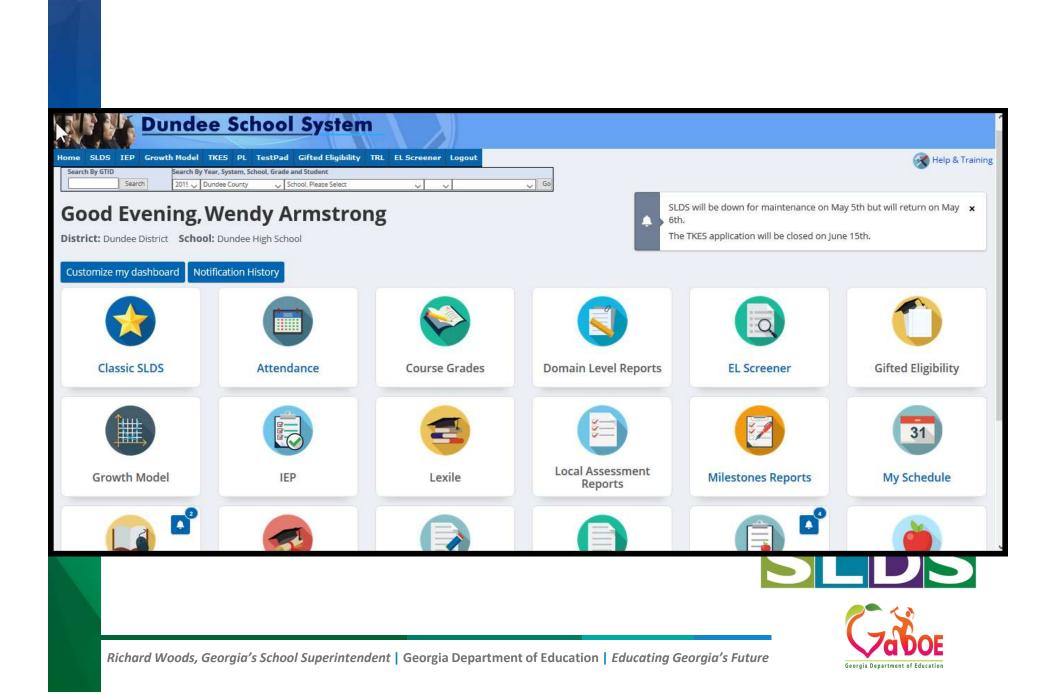
11 Georgia Department of Education

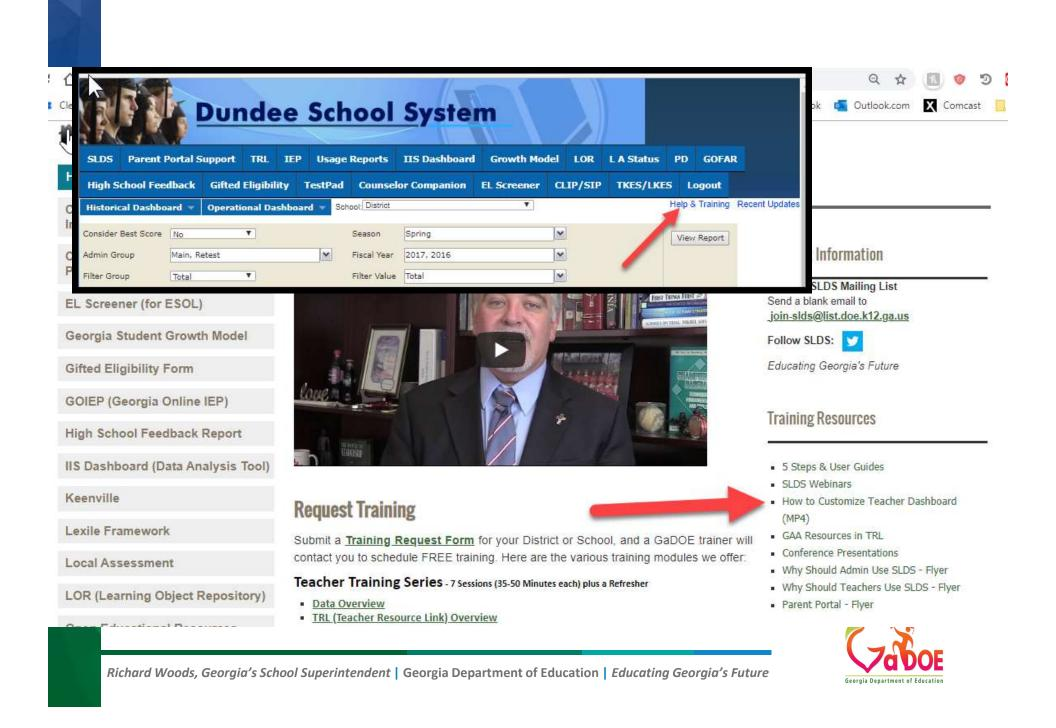
Education | Educating Georgia's Future

Teacher Dashboard



Offering a holistic education to **each and every child** in our state.





Parent Engagement



Offering a holistic education to **each and every child** in our state.

SLDS Parent Portal Support TRL	EP Usage Reports IIS Dashboard Growth Model LOR L A Status PD GOFAR	e SLDS Mailing List
High School Feedback Gifted Eligibility	TestPad Counselor Companion EL Screener CLIP/SIP TKES/LKES Logout	Is@list.doe.k12.ga.us
Historical Dashboard 🔻 Operational Dash	board V School: District V Help & Training Recent	Updates SLDS: 💟
Consider Best Score No T	Season Spring View Report	ng Georgia's Future
Admin Group Main, Retest	Fiscal Year 2017, 2016	
Filter Group	Filter Value Total	ig Resources
igh School Feedback Report		Buccanoco
S Dashboard (Data Analysis Tool)		 5 Steps & User Guides
70.		SLDS Webinars
eenville	Request Training	How to Customize Teacher Dashboard
exile Framework	Submit a Training Request Form for your District or School, and a GaDOE trainer will	(MP4) GAA Resources in TRL
ocal Assessment	contact you to schedule FREE training. Here are the various training modules we offer:	Conference Presentations
	Teacher Training Series - 7 Sessions (35-50 Minutes each) plus a Refresher	Why Should Admin Use SLDS - Flyer
OR (Learning Object Repository)	Data Overview	Why Should Teachers Use SLDS - Flyer Parent Portal - Flyer
pen Educational Resources	TRL (Teacher Resource Link) Overview TRL (Teacher Resource Link) Workshop	
L (Professional Learning)	Lexile – Reading Comprehension	
	Social Data- Attendance, Enrollment, and Course Grades Assessment Data	Testimonials
ecent Updates	Differentiation Based on Data Teacher Refresher	
chool Improvement (SI)	 TestPad (Time will vary based on dataesults) 	SLDS Videos
ashboard	SLDS Parent Portal for Enders	
LDS Dashboard	wministrator Training	
LDS Parent Portal	 Basic Administrator Training (120 Minutes) 	
LUS Falent Poltal	 Extended Administrator Training (120 Min) IIS Data Analysis Tool (120 Minutes) 	





slds.gadoe.org/Parent

slds.gadoe.org/Student

EL Screener (for ESOL)

Georgia Student Growth Model

Gifted Eligibility Form

GOIEP (Georgia Online IEP)

High School Feedback Report

IIS Dashboard (Data Analysis Tool)

Keenville

Lexile Framework

Local Assessment

LOR (Learning Object Repository)

Open Educational Resources

PL (Professional Learning)

Recent Updates

School Improvement (SI) Dashboard

SLDS Dashboard

Benefits of the SLDS Parent Portal

Using Georgia's SLDS Parent Portal helps parents answer the following questions:

- How can I talk to my child about how they are doing in school?.
- How is my child doing in math and reading?
- How many school days has my child missed?
- How does my child compare to other students?

Training Center for Parents

slds.gadoe.org/Parent

slds.gadoe.org/Student

Resources

Parent Portal Flyer (PDF)

Parent Portal Flyer Spanish (PDF)

Parent Portal Overview Document (PDF)

Parent Portal User Guide (PDF)

Downloading Georgia Student Growth Model Reports (Video)

SLDS Parent Portal

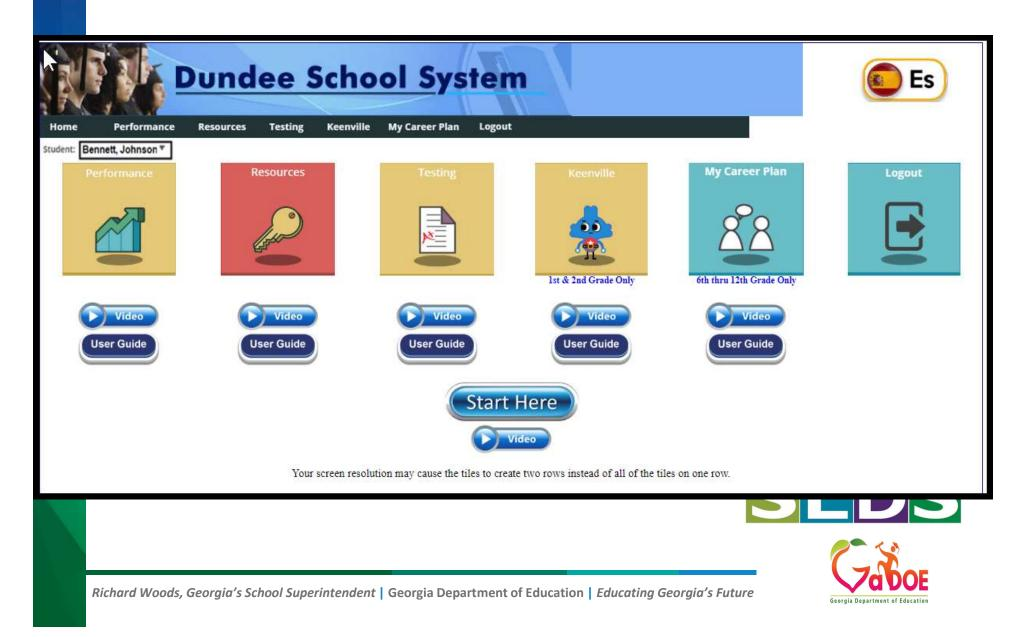
TestPad

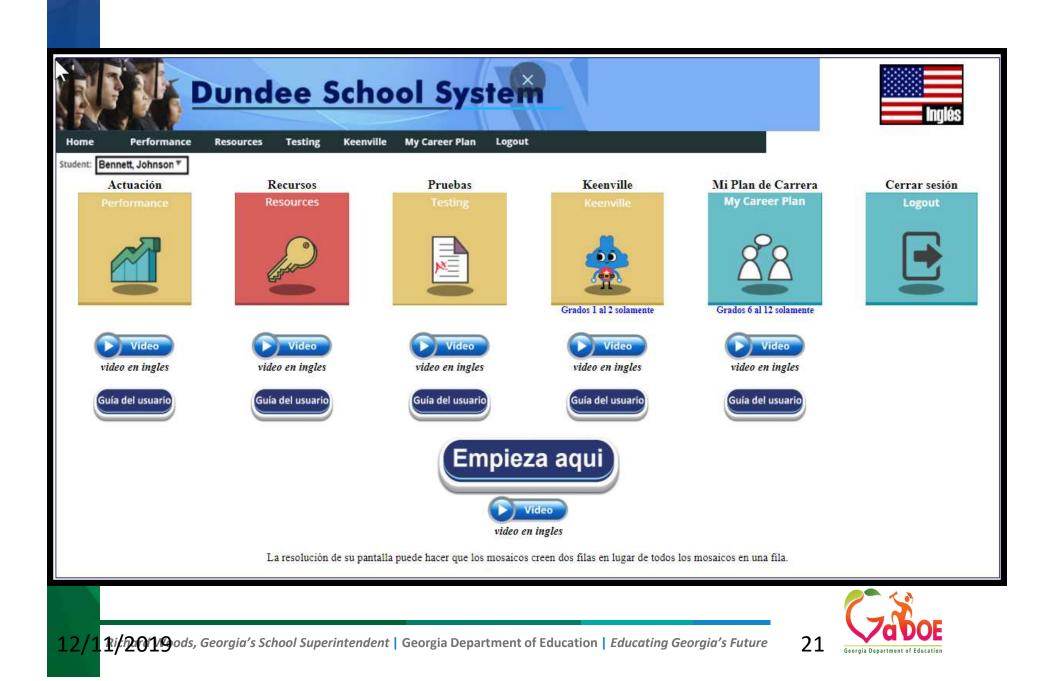
Richard Woods, Georgia's School Superintendent | Georgia Department of Education | Educating Georgia's Future

Setup

(instors)

slds.gadoe.org/Parent slds.gadoe.org/Student





Request Training

Submit a <u>Training Request Form</u> for your District or School, and a GaDOE trainer will contact you to schedule FREE training. Here are the various training modules we offer:

Teacher Training Series - 7 Sessions (35-50 Minutes each) plus a Refresher

- Data Overview
- TRL (Teacher Resource Link) Overview
- TRL (Teacher Resource Link) Workshop
- Lexile Reading Comprehension
- Social Data- Attendance, Enrollment, and Course Grades
- Assessment Data
- Differentiation Based on Data
- Teacher Refresher
- TestPad (Time will vary based on desired results).
- SLDS Parent Portal for Educators



SLDS Parent Portal Support TRL SST Usage Reports IIS Dash TKES/LKES PL Logout Verational Dashboard * School: District	TKES/LKES PL Logout Historical Dashboard V Operational Dashboard V School: District		SLDS Parent Portal Sup KES/LKES PL Logou istorical Dashboard Gearch By GTID				nde	e	Scl	hool	Sys
	Historical Dashboard Operational Dashboard School: District Search By GTID Search By Year, System, School, Grade and Student	SLDS	Pare	nt Po	rtal S	upport	TRL	SST	Usag	e Reports	IIS Dasl
Historical Dashboard 🔻 Operational Dashboard 👻 School: District	Search By GTID Search By Year, System, School, Grade and Student	TKES/I	KES	PL	Log	out		_			
		Historic	al Das	hboar	d 👻	Opera	tional C)ashboa	rd 🔻	School: Distric	t
Search By GTID Search By Year, System, School, Grade and Student	Search 2020 V Dundee District V School, Please Sel	Search E	By GTID			Sea	rch By Ye	ear, Syste	em, Scho	ol, Grade and	Student
Search 2020 V Dundee District V School, Please Sel				Sear	ch	202	0 🗸 Di	indee Dist	rict	School	ol, Please Seli
		oda Coorrig						ention Edu			Gà

Georgia Department of Education

SLDS Parent Po	rtal Support TRL SST Usage Reports IIS	S Dashboard	SEED	Growth Mc
TKES/LKES PL	Logout			
	ollowing and click the button to launch the Pare	ent Portal Sup	port:	
System:	Dundee District - 678			
School:	Drummond Middle School - 0197			
Grade: 2	07 V			
Studenti	Please Select			
Select:	ABRAHAM JOEL			
	ACTON MORGAN			
3	ADDISON MARX			
-	AGUIAR LYNELLE			
	AGUILAR JENISE			
	AKINS LUCIA			2
	ALBERTSON REA			
	ANDRUS AZUCENA			
	BANNISTER EDMOND			K.A
	BARTELS ERICK			
	BECKHAM CORINNA			
	BECNEL JOHNNY			
	BEDFORD EDWARDO			
	BEEDLE GREGORIO			
	BENFORD VINCENT			1

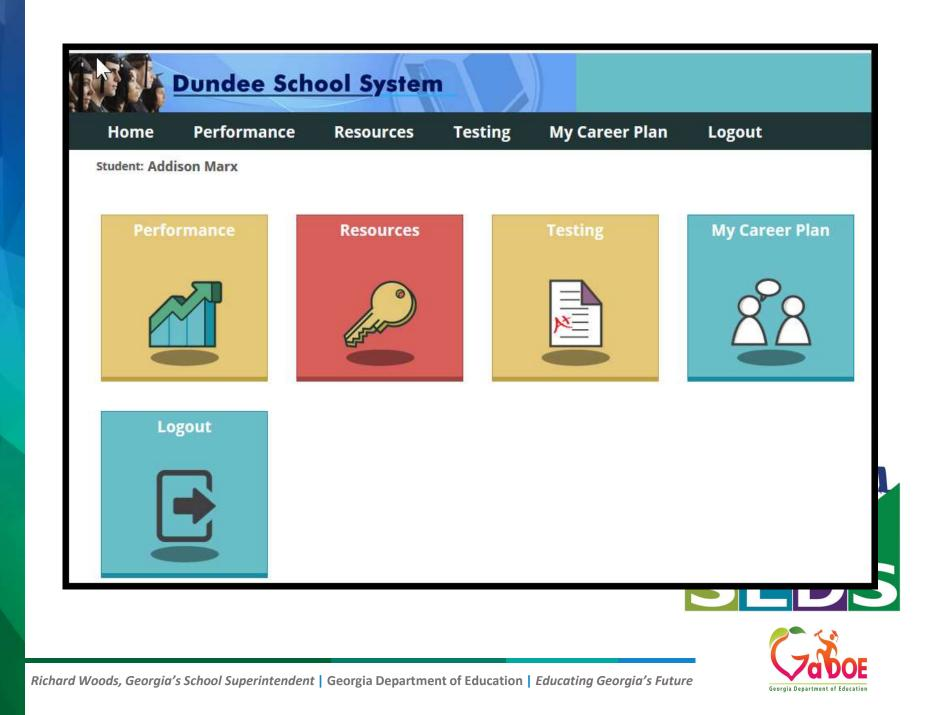
Richard Woods, Georgia's School Superintendent | Georgia Department of Education | Educating Georgia's Future

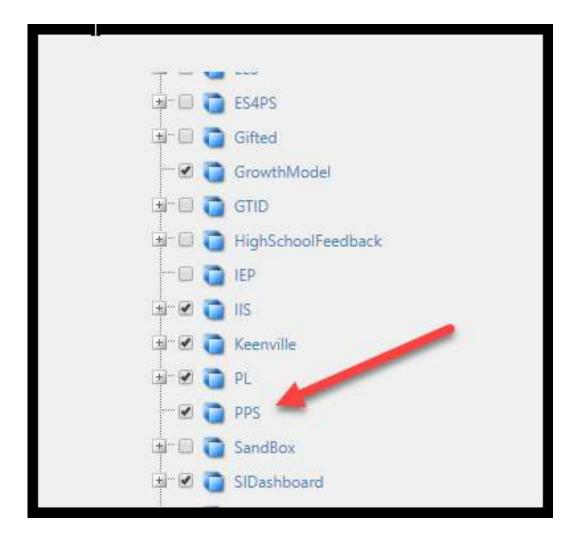
TKES/LKES	PL Logout		2 · · ·	· · · · · ·
	Dundee District		ton to launch the	Parent Po
System: School:		- 070 Ile School - 0197	~	2
Grade:	07		~~~~~~~~~~~~~~~~~~~~~~~~~~~~~~~~~~~~~~~	
StudentName:	ADDISON MAR	x		
Select:	Ostudent	Parent		
10101017.00000		Launch Parent P	ortal	3

OE

Georgia Department of Education

Statewide Longitudinal Data System 🗙	🔓 Help & Trai	ning X	SLDS Parent Porta	ıl	× +							٥	×
(←)→ ♂ ŵ	064	https://sldstrn.gad	oe.org/sldssstdemo	oweb/PPS	HelpDesk.aspx			**	• ⊠ ☆	ᅌ		•	Ξ
🧕 Getting Started 🛛 🤤 Georgia's Sta	tewide Lo 🍗 M	yGaDOE Login 🗎 Fro	om Google Chrome										
Firefox prevented this site from o	ppening a pop-up w	indow.										<u>O</u> ptions	×
Du	ndee	School	Syster	n					ana tana ana ana amin'ny sara-	cked		=678!Sch	0
SLDS Parent Portal Support	t TRL SST	Usage Reports	IIS Dashboard	SEED	Growth Model	LOR	L A Status	High School Feedback	Gifted Eligibility	TestPad	CLIP,	/SIP	
TKES/LKES PL Logout													
Please select the following an System: Dundee Distric School: Drummond Mic Grade: 07 StudentName: ADDISON MAI Select: Student	zt - 678 Idle School - 0197 RX	~ ~ ~	1	oport:									
🖷 🛱 🧮 🔯	e 🦉 (3 🚺 🏢	¢P 💁	9	ه 🖻 😫	5	1			^ d»)	67. 87 8/	24 AM 18/2019	
Richard Woods, Georgi	a's School S	uperintenden	t Georgia D	epartn	nent of Educa	ation	Educatin	ng Georgia's Futur	e		B C	E	





To turn on that feature for specific ROLES, just go into Profile Manager and click the PPS checkbox.





Foster Kids

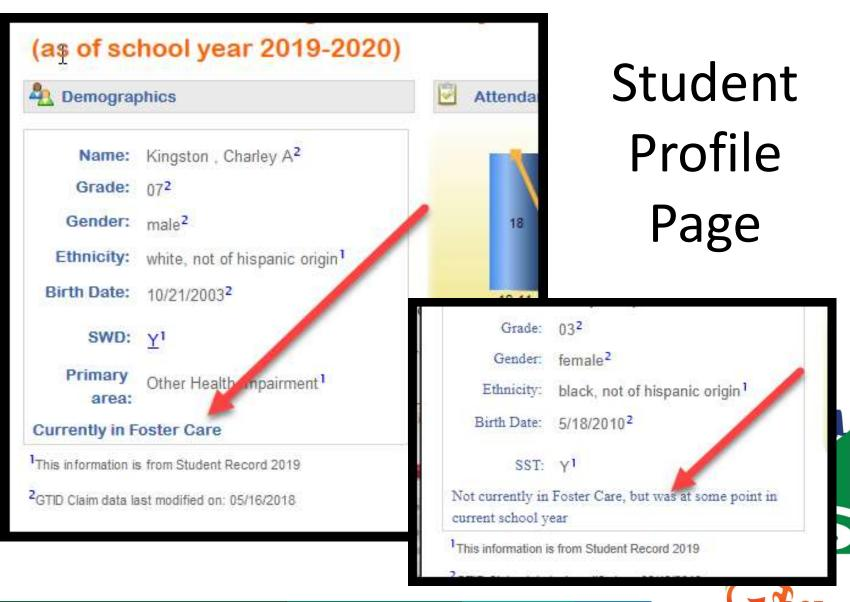


Offering a holistic education to **each and every child** in our state.

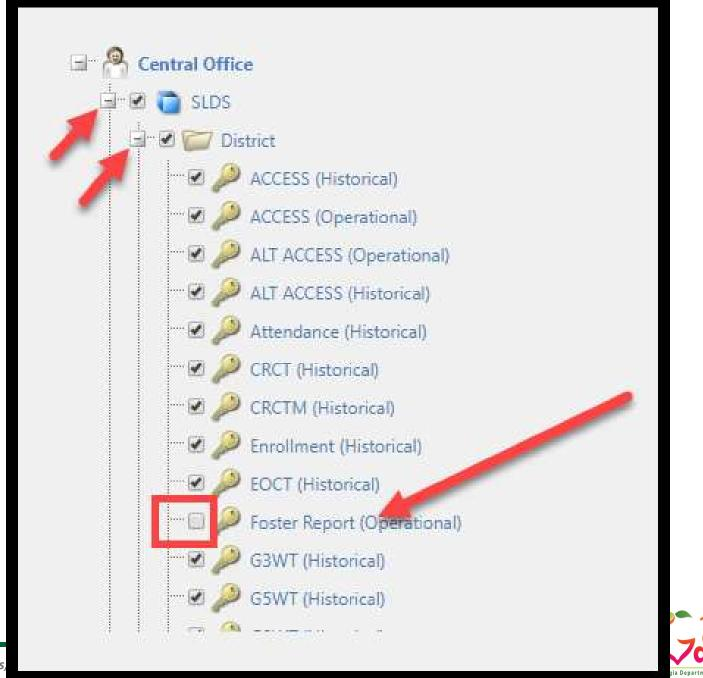
SLDS P	arenti	Portal S	apport	GUIDE	TRL	IEP	PBIS	Usage Repo		S Dash	Doard
TestPad	Coun	selor C	ompanio	n EL Se	creener	Kee	enville	TKES/LKES	ES4PS	PL	SI
Historical	Dashbo	ard 👻	Operati	onal Dash	board 🔻	Scho	ol: District				
Search By (STID		Assessm	nent) ar.	System, S	chool, (Grade and	Student			
	S	earch	Home S Report	chool			V Scho	ol, Please Select			•
Consider Be	st Score	No	GAVL	ent			Season	Spring			
Admin Grou		Main, R	Local Assessm	nent				ar 2919,2018			_
Filter Group	1	Total	TestPad Assess			-	Filte val	ue Total		1	
	<	1	Lexile S	cores		0	\odot	100%			2
Histor	ical DIS	TRICT ?	Student Growth Percent		s for:						
	Begin	ninal ea	Foster R	Report	ina Learn	er	Profit	tientLearner	Distin	guished	Leame
	Codi			Non Lotting	ang sound		- Hom		Crown	90101100	Louine
	Spr	ing Miles	tonesEO(G Results				For year(s)	: 2019,201	8	

Richard Woods, Georgia's School Superintendent | Georgia Department of Education | Educating Georgia's Future

SLDS	Pare	nt Portal	Support	GUIDE	TRL	IEP	PBIS	Usage I	Reports	IIS	Dashb	ooard	Gro
TestPa	nd Co	ounselor	Compani	on ELS	creener	Kee	nville	TKES/LE	(ES ES	4PS	PL.	SI Da	shboa
Historia	cal Dasi	hboard 👻	Operat	ional Dash	board 🔻	Scho	ol: District						27
Search	By GTID		Sea	rch By Year,	System, S	ichool, C	Grade and	Student					
	-8	Search	20	20 🔻			 Scho 	ol, Please Se	elect			T.	
and the second second	Not cu Curren	tly In or N	oster Care	, but was at / in Foster (20 A			hool year nt in curren	t school ye	ear	3~	đ	3
Foster Stu	ident Lis	ţ											
									S				5
Richard V	Voods, Ge	orgia's Schoo	l Superintend	ent Georgia	Department	of Educa	tion Educ	ating Georgia'	's Future	į	Georgia Departm	ent of Education	



Richard Woods, Georgia's School Superintendent | Georgia Department of Education | Educating Georgia's Future



EL & Gifted Eligibility Form



Offering a holistic education to **each and every child** in our state.

Gifted & EL Forms – District Edit

We have made a BIG change in how Gifted & EL Screener forms are managed- but it is only a slight cosmetic change. Many Directors/Coordinators have asked for this change.

Now a district level "Approver" can make edits even AFTER the form has been approved (in the past the district had to request DOE to make those changes). The fear of making a mistake, resulted in many districts delaying the Approval process- now they don't have to delay, because they can edit/correct forms locally.



Gifted & EL Forms – Dynamic Icons

		All	✓ Year: 2019 ▼	stem Name:	Elementary School (2053)	▼ All ▼ Se	elect Student 🔹 🕤 Go
Search Result	T GIID	T	School Name T	5 01 1 5			
Student Name	T GTID	U		Form Status 7	Action	ESOL Eligible	Date When Screened T
Δ	64	7	Elementary	Screened	☑ +	Y	08/06/2018
Δ	57	5	Elementary	Screened	•	Y	10/22/2018
H	97	>	Elementary	Screened	◙ +	Y	12/11/2018
1	89	3	Elementary	Screened	• +	Y	10/29/2018
4	33	7	Elementary	In Progress	• 🖌 🗙		
s	84	>	Elementary	Screened	• +	Y	08/08/2018
Ju K	' 77	3	Elementary	Screened	◙ +	Ν	08/13/2018





More Detailed Data



Offering a holistic education to **each and every child** in our state.

	dmin Group	No No	~	Seaso	Spring Year 2019,2018]~]~			
$ \begin{array}{c c c c c c c c c c c c c c c c c c c $	ilter Group	4.0	~	Filter	Value Total]~			
Beginning Learner Proficient Learner Distinguished Learner Image: Spring MilestonesEOG Results (Main) For year(s): 2019,2018 Filter Group: Total More Detailed Data Image: Developing Learner Proficient Learner Distinguished Learner Distinguished Learner Image: Developing Learner For year(s): 2019,2018 Filter Group: Total More Detailed Data Image: Developing Learner ELA (Main) Image: Developing Learner More Detailed Data Image: Developing Learner ELA (Main) Image: Developing Learner More Detailed Data Image: Developing Learner ELA (Main) Image: Developing Learner More Detailed Data Image: Developing Learner ELA (Main) Image: Developing Learner More Detailed Data Image: Developing Learner ELA (Main) Image: Developing Learner More Detailed Data Image: Developing Learner ELA (Main) Image: Developing Learner Image: Developing Learner Image: Developing Learner Dundee District - 20% 36% 36% 26% 5% Image: Developing Learner Image: Developing Learner Image: Developing Learner Dundee District - 20% 36% 36% 36% 36% 36% 36% 36% 36% 36% 36	⊲ <	1 of 1	> >	Ö @	9 100% ~		ß		Find Next	
ELA Mathematics Dundee District-23% 37% 32% 8% Dundee District-23% 37% 32% 8% Dundee District-17% 43% 31% 0% State - 23% 37% 32% 8% Dundee District-20% 41% 31% 8% Dundee District-20% 36% 36% 9% State - 25% 36% 34% 6% State - 25% 36% 34% 6% State - 25% 36% 34% 6% State - 20% 41% 31% 8% State - 20% 36% 36% 9% State - 20% 3	Historical	DISTRICT Milesto	onesEOG Resu	ilts for: Dundee	District			Thursday, Augu	ust 15, 2019	
ELA Mathematics Science 0	Bec	ginning Learner	Developing	earner	Proficient Learner	Distinguished Le	amer			
ELA Mathematics 0 Dundee District - 23% 37% 32% 8% 0 State - 23% 37% 32% 8% 0 State - 23% 37% 32% 8% 0 State - 23% 37% 32% 8% 0 Dundee District - 25% 36% 34% 6% 0 State - 25% 35% 34% 6% 0 State - 20% 41% 31% 8% 0 State - 20% 41% 31% 8%	E 对 S)G Results		For year(s): 2019	9,2018			Filter Group: Total	More Detailed
Dundee District-23% 37% 32% 8% State - 23% 37% 32% 8% Dundee District - 26% 36% 34% 6% Dundee District - 26% 36% 34% 6% State - 25% 36% 34% 6% State - 25% 36% 34% 6%		(mair)								Data
E State - 23% 37% 32% 8% E State - 17% 43% 31% 10% E State - 29% 38% 26% 6% Dundee District - 25% 36% 34% 6% E Dundee District - 20% 41% 31% 8% E Dundee District - 20% 36% 36% 9% State - 25% 35% 34% 6% E State - 20% 41% 31% 8% State - 20% 36% 9%		ELA			Mathematics			Science		
Bundee District- 26% 36% 34% 6% E Dundee District- 20% 41% 31% 8% E Dundee District- 20% 36% 36% 9% State - 25% 35% 34% 6% State - 20% 41% 31% 8% E Dundee District- 20% 36% 9% State - 25% 35% 34% 6% State - 20% 41% 31% 8% E State - 20% 36% 9%	T I	Dundee District - 23%	37% 32% 8	w _ Dunde	e District- <mark>17% 43% 3</mark>	1% 10%	Dundee Dis	strict- 29% 38%	26% 6%	
	201	and the second se				E State				
Social Studies	E.			Dunda				State - 29% 38%		
Social Studies	L.	Dundee District - 25%	35% 34%	Dunda	e District-20% 41% 3			strict-29% 38%	36% 9%	
		Dundee District - 25%	35% 34%	Dunda	e District-20% 41% 3			strict-29% 38%	36% 9%	
	L.	Dundee District- 25% State- 25%	35% 34% (35% 34%	Dunda	e District-20% 41% 3			strict-29% 38%	36% 9%	
		Dundee District- 25% State- 25%	35% 34% (35% 34%	Dunda	e District-20% 41% 3			strict-29% 38%	36% 9%	LDS
	L.	Dundee District- 25% State- 25%	35% 34% (35% 34%	Dunda	e District-20% 41% 3			strict-29% 38%	36% 9%	

Enrollment Data



Offering a holistic education to **each and every child** in our state.

	Operatio	onal Das	shboard 😽	School				٧				
Search By GTID			r, System, S					2	2			
Search	2020	T		*	School, F	Please Select		T	•		Go	
chool Year 2018 - 2019] ~									
⊲ < 1	of 20	>	Þ١	Ö	©	100%	T		<mark>₽</mark>	han hind	Find Next	
Document Map				F	listorical E	nrollment Detai	is for:				Thursda	ay, August 15, 2019
HistoricalSchoolEnroll	mentDrill											
by School Type(cha	art)			1	Empl	lment by Scho	ol Time					
by School Type(tab	le)				- 1400	ament of octoo	of tibe	06	07	00		
by Gender(chart)								00	01	00	22.23	
by Gender(table)	-	-	-			_	_	_	_	_	287	
by Race / Ethnicity	(chart)	1			2018-	2019-	_	_	_	_	284	
by Race / Ethnicity(
by SWD (chart)				Sc	hoolEnrolin	hentDrill				Page 1 of 20	Run Date	8/15/2019 8:39:05 PN
by SWD (chard)												

Georgia Department of Education

School Year 2018 - 2019			
			hand been
I⊲ < 2 of 20 > ▷I ◯	€ 100% ▼		Find Next
Document Map	Historical Enrollment Details for	n	
HistoricalSchoolEnrollmentDrill	Enrollment by School Ty	ype	
by School Type(chart)	School Year 06	07 08 Total	
by School Type(table)	2018-2019 <u>287</u>	<u>284 288 859</u>	
by Gender(chart)	SchoolEnroling		Page 2 of 20
by Gender(table)	SchoolEinoning admit		· · · · · · · · · · · · · · · · · · ·
by Race / Ethnicity(chart)			
by Race / Ethnicity(table)			
by SWD (chart)			
by SWD (table)			
by Gifted(chart)			
by Gifted(table)			
by Remedial(chart)			

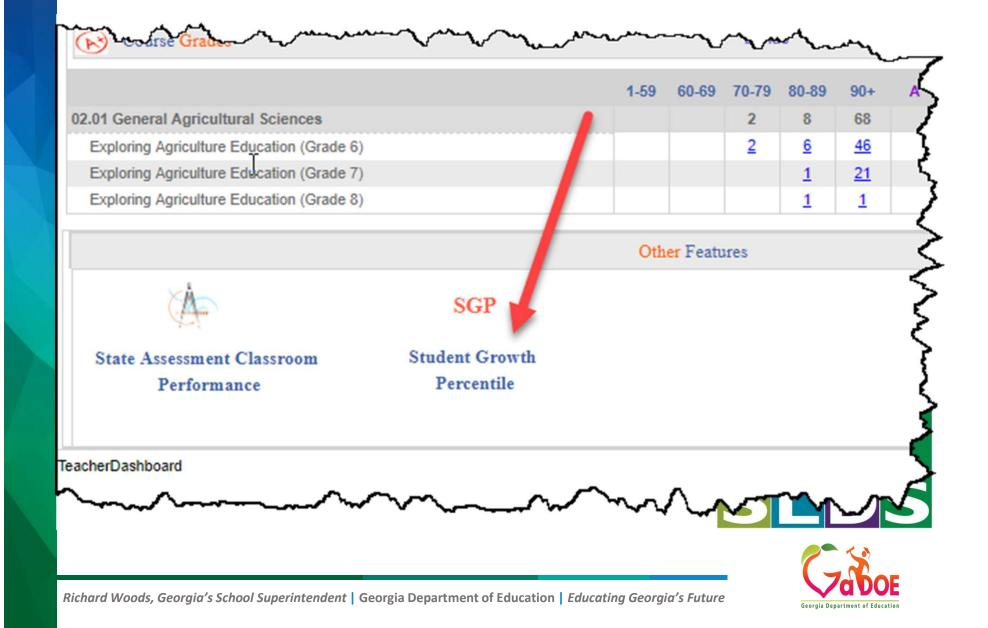
filitiry	Days Absent	Days Present	Attendance Rate	Nbr Of Enrollments				Thursday,	August 15, 2
Er	4	176	98 %	1					-
idez	1	179	99 %	1					
ame		Contraction of the second second		1	Ditary	Days Absent	Days Present	Attendance Rate	Nbr Of Enrollmen
	13	167	93 %	1		8	169 170	95 % 96 %	1
	3	45	94 %	1		7	170	96 %	1
	2	178	99 %	1		1	178	99 %	1
	-					1	176	99 %	1
	4	176	98 %	1		4	173	98 %	1
	0	180	100 %	1		19	158	89 %	1
	3	177	98 %	1		8	189	95 %	4
	3		30 76			8	189	95 %	1
	6	174	97 %	1		8	171	97 %	1
	•		51 76			9	168	95 %	1

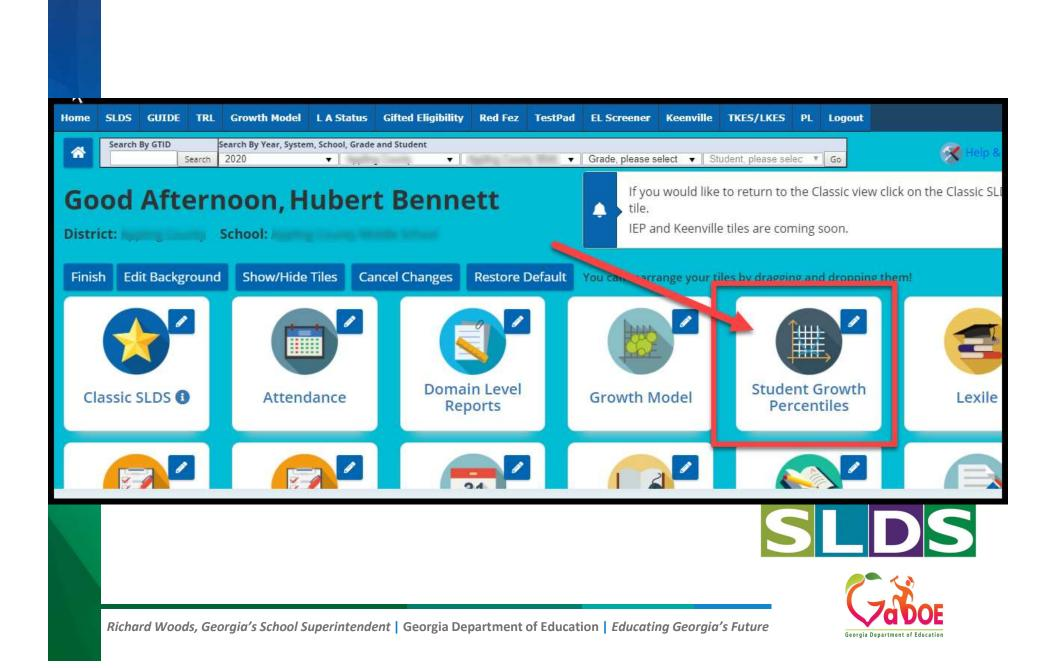


Student Growth Targets



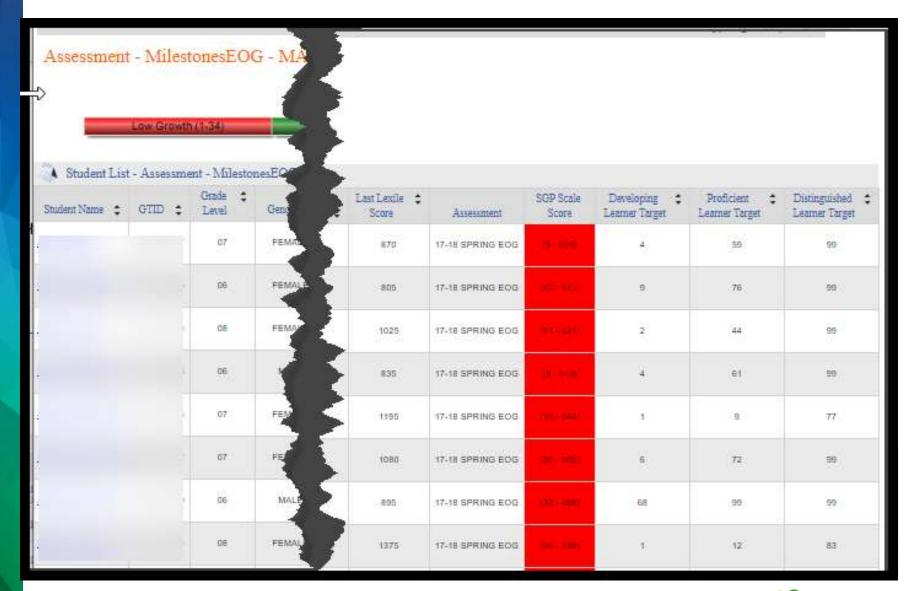
Offering a holistic education to **each and every child** in our state.





th (1-34)	Typical Growth (35-6	85) 	ligh Growth (66-99)	
sh/Language Arts	>			
m - 29% 35% 36%	Clas	Mathematics	43%	
		- 27% 32% - 27% 32% State - 34% 31%	41% 42% 35%	
SGP year(s): 2018 Most Re	ecent: Y			
	35% 31% 34% ste 34% 31% 35%	35% 31% 34%	35% 31% 34% 27% 32% ste 34% 31% 35% State 34% 31%	35% 31% 34% -27% 32% 42% ste - 34% 31% 35% State - 34% 31% 35%

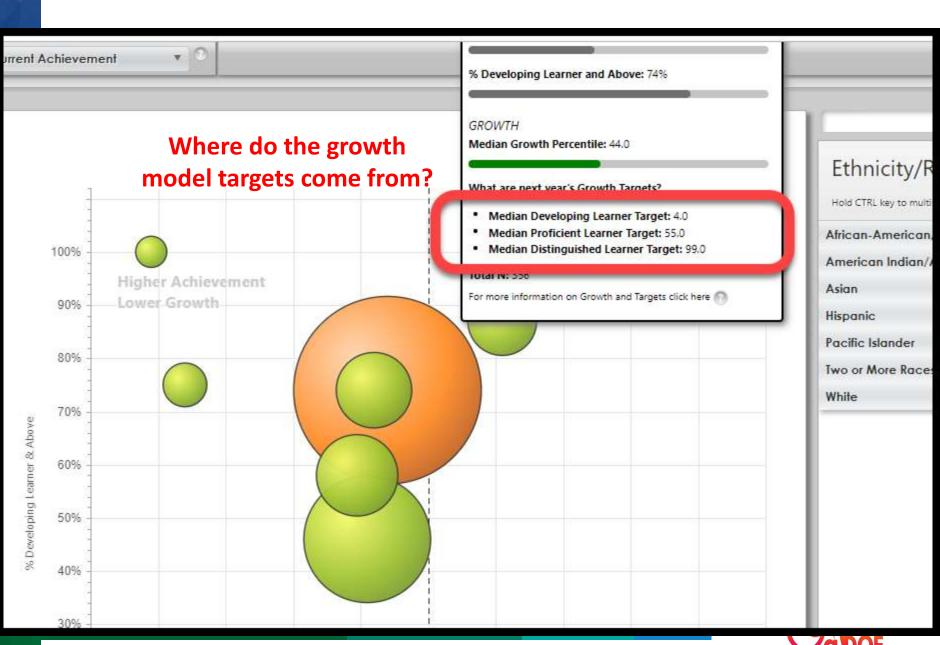
Georgia Department of Education





ent	SGP Scale Score	Developing C Learner Target	Proficient 💲 Learner Target	Distinguished 💲 Learner Target
3 EOG	(8 - 505)	4	59	99
3 EOG	(32 - 613)	9	76	99
3 EOG	(31 - 621)	2	44	99
G EOG	(6 - 513)	4	81	99
3 EOG	(18 - 644)	1	9	77
3 EOG	(25 - 502)	6	72	99
S EOG	(32 - 468)	68	99	99







Growth target explanation

Growth targets range from 1 to 99 and describe how much growth a student likely needs to be on the path to reach different achievement levels on the next assessment. In other words, growth targets tell us "if you grow this much (e.g., 70th percentile), you will likely reach this achievement level." Three levels of targets are provided:

- Developing Learner Target: The amount of growth a student likely needs to demonstrate to become or remain a Developing Learner.
- Proficient Learner Target: The amount of growth a student likely needs to demonstrate to become or remain a Proficient Learner.
- Distinguished Learner Target: The amount of growth a student likely needs to demonstrate to become or remain a Distinguished Learner.

Growth targets are based on a one-year timeframe and are recalculated each year.





Student Growth Percentage Reports



Offering a holistic education to **each and every child** in our state.

Student Growth Percentage

Reports

Historical Dashboard 🔻 Operatio	nal Dashboard 👻 School	District	T	Help	& Training Recent Update:
Enrollment					10:
Attendance 017	~				View Report
Assessment)					
Local Assessment 1 of 1	S N O	C 100% • 日	V G Find Next		
Lexile Scores	Percentile Results for:	County		Monday, January 28, 2019	
GOFAR Assessment	Growt	h Percentile - Scale Score			
Student Growth Percentile Growth (1-34)	Typical Gr	owth (35-66) High Grow	th (66-99)		
SPRING Milesto	nesEOC			More	
County - 25%	81% 41% BR 31% 35% 33% 30% 31% 36% 4 Composition 27% 23% 31% 36%	Geometry County - 32% 34% 35% State - 35% 31% 34% County - 35% 30% 57% State - 34% 31% 35%	Algebra I County -16% 21% 62% State - 34% 31% 35% County -15% 21% 63% State - 35% 31% 35%		
State - 32%	31% 37%	<u>_</u>			Ôof

Georgia Department of Education

Student Growth Percentage Reports

Historical Dashboard 🦷	Operational Dashboard	School: District	Help &	Training Recent Update
	Assessment)			
iscal Year: 2019	Home School Report			View Report
Id < 1	GAVL Enrollment	♡ © 100% ▼ 🗟 √ 🖧 📃	Find Next	
Operational District Growt	Contraction of the second s		Monday, January 28, 2019	
	Assessment	Cowth Percentile - Scale Score		
-	TestPad Assessment	Vpical Growth (35-65) High Growth (66-99)		
Low G	Assessment Lexile Scores	ypical Growth (35-66) High Growth (66-99)		
MilestonesEOG SPRING 201	17 Student Growth	Achievement %		
English/Language Arts	Percentile	36 31 34		
Grade 04		400	<<< ?	
Grade 05		47 32	21	
Grade 06		37 31 3	2	
Grade 07		21 34 44		
Grade 08		39 27 34		
Grade 09		32 29 38		
Mathematics		27 32 41		
MilestonesEOC SPRING 201	17 - 2018	Achievement %		
🖽 Algebra I		48 22 61		
■ American Literature and Co	mposition	26 32 42		
[⊞] Coordinate Algebra		100		
■Geometry		34 32		
■ Ninth Grade Literature and	Composition	50 28 21		



School Improvement Dashboard



Offering a holistic education to **each and every child** in our state.

The data variables used in the SI Dashboard are listed below. They are grouped under the six different components below.

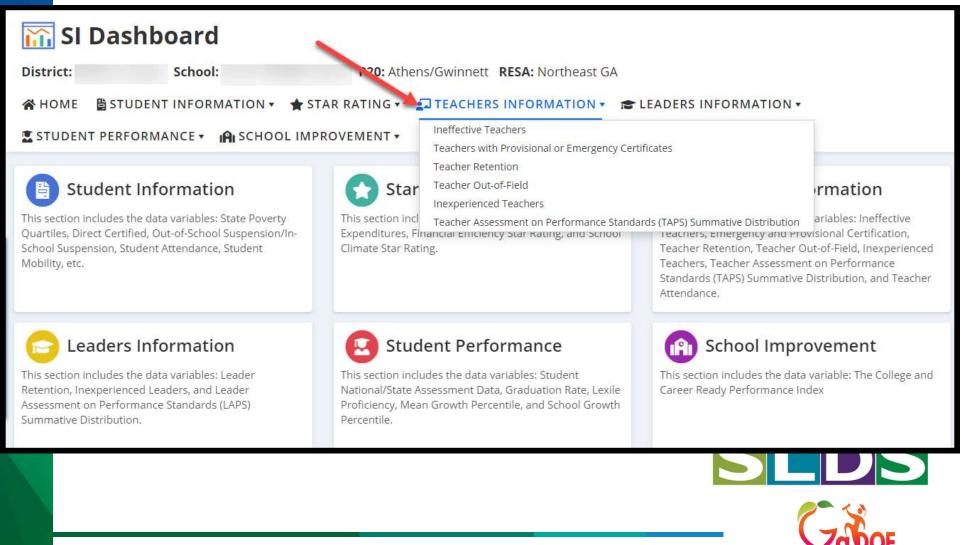
Component 1: Student Information	Component 2: Star Rating	Component 3: Teacher Information	Component 4: Leader Information	Component 5: Student Performance	Component 6: School Improvement
 State Poverty Quartile FTE % Direct Certified OSS /ISS Discipline Students attendance Student Mobility 	 STAR Climate Rating Financial Efficiency Star Rating Per Pupil Expenditure 	 Ineffective Teachers Teachers with Emergency or Provisional Certificates Teacher Retention Teachers Out- of-Field Inexperienced Teachers Teacher Attendance TAPS Summative Distribution 	 Leader Retention Inexperienced Leaders LAPS Summative Distribution 	 Student Proficiency Graduation Rate Lexile Proficiency SGP (School) and MGP (District/State) Participation Rate 	o CCRPI



	GUID	E TRL	IEP	PBIS	Usage Rej	ports	IIS Dashboard	Growth	n Model	L A Status	High Sc
	eener	Keenvilk	e TK	ES/LKES	ES4PS	PL	SI Dashboard	Logout			
iti	ional Da	ishboard 👻	Scho	ol: District			Ŧ				
a	rch By Ye	ar, System, S	chool, (Grade and St	tudent						1
02	20 🔻			V School	Please Select	t	•	•		▼ Go	
_	•			Season	Spring		~	/			-
											S
	Richard	Woods, Georgi	a's Schoo	ol Superintenc	dent Georgia I	Departm	ent of Education Educat	ting Georgia's	Future	Georgia Department o	DOE F Education

\overline SI Dashboard P20: Athens/Gwinnett RESA: Northeast GA District: School: 🖹 STUDENT INFORMATION 🔹 🚖 STAR RATING 👻 🗊 TEACHERS INFORMATION 👻 😂 LEADERS INFORMATION 👻 A HOME STUDENT PERFORMANCE - A SCHOOL IMPROVEMENT -Student Information **Teachers Information** Star Rating 타 This section includes the data variables: State Poverty This section includes the data variables: Per Pupil This section includes the data variables: Ineffective Quartiles, Direct Certified, Out-of-School Suspension/In-Expenditures, Financial Efficiency Star Rating, and School Teachers, Emergency and Provisional Certification, School Suspension, Student Attendance, Student Climate Star Rating. Teacher Retention, Teacher Out-of-Field, Inexperienced Teachers, Teacher Assessment on Performance Mobility, etc. Standards (TAPS) Summative Distribution, and Teacher Attendance. Leaders Information **Student Performance** School Improvement This section includes the data variables: Leader This section includes the data variables: Student This section includes the data variable: The College and National/State Assessment Data, Graduation Rate, Lexile Career Ready Performance Index Retention, Inexperienced Leaders, and Leader Assessment on Performance Standards (LAPS) Proficiency, Mean Growth Percentile, and School Growth Summative Distribution. Percentile.





* 0	🔫 🤫 1 /1 > >> 🗅 土 🕈 🖨	I Y Q	୍ 📮	Q	
		2016	2017	2018	* School
eacher Count	Total Number of All Teachers	108770	111877	112811	clear
cuenci count	Number Of Level I and II Teachers	2206	2002	1.0 672(2) 29	State of Georgia
	Percentage Of Level I and II Teachers %	2.03	1.79	1910	
tudent Count	Total Number of all Student	1825943	1775498	1773337	
	Number Of Students Taught By Level I and II Teachers	177446	154365	157655	
	Percentage Of Students Taught By Level I and II Teachers %	9.72	8.69	8.89	1
tudents * Course	Number Of Students*Course Taught By All Teachers	16717907	16158737	14332472	
	Number Of Students*Course Taught By Level I and II Teachers	311254	273845	268578	
	Percentage Of Students*Course Taught By Level I and II Teachers %	1.86	1.69	1.87	
	dante (Etudant Count 2 1E) us/FouitvRenorts/Web/MeasureRenorts/Measure?co				*

Student Profile Page



Offering a holistic education to **each and every child** in our state.

Downloadable Student Growth Reports

Home P	erformance	Resources	Testing	
Downloadable Reports				
GSGM Student Report 2				
	Georgia S	Student Growth Model	Reports	×
Year	Ass	essment		
2015		EOG	U	
2016		EOG		
Attendance				
	Days Absent Trend Days	s Absent	This section displays a graph of the num absences reported by the school district student each year, beginning with the 200 school year.	for the
5 1 1 2010 2011 2012 2013	2 2014 2015 2016 2017			

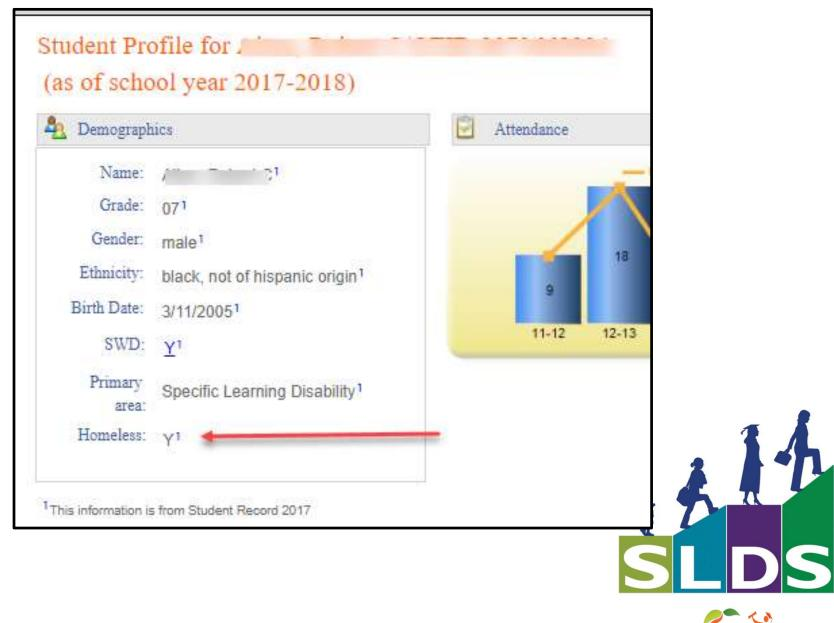


orical Das	hboard	• Opera	tional D	ashboar	d 🔻 S	chool: Distr	ict					•	
Download	able Re	ports											
GSGM Stu	dent Re	port 2	Seorgia	Mileston	es Indiv	idual Stu	dent Repo	ort (ISR)	Aco	cess Studer	its Ineligi	ble Gifte	d Form
<	1	of 1	>	\triangleright	C			0%	•		4		Find
off, Treases	a arcenta		as) ز. س	e of school		18.2010\					1	-	
	hool	e for 1 year 201		1	year zu							Monday,	December 3,
as of sc	hool loadab	year 201	8-201	19)		with:	al Studen	t Report (SR)	Access 5	Students		Gifted Form
as of sc	hool loadab	year 201 le Reports nt Report 2	8-201	19)		with:	al Studen	t Report (SR)(1)		Students		
as of sc Down	hool loadab	year 201 le Reports nt Report 2	8-201 Geo	L9) orgia Mile	estones	with:	©	1	SR) 1			Eligible (
as of sc Down GSGN	hool loadab Studer	year 201 le Reports nt Report 2	8-201 Geo	L9) orgia Mile	estones	Individu	©	1	SR) 1			Eligible (Gifted Form

↓ Dow	nloadal	ole Repo	rts			-						
		an Chuda	ets Elisib		-							
12 4 4 4	Acce	iss stude	nts Eligit	He EL FO								
	<	1	of 1	>	\triangleright	C	\odot	100%	۲		~ 6	
Vi		1-2		208	(as of sch	ool year 2	018-2019)					
istorical Das	hboard	💙 Oper	ational Da	shboard	Schoo	l: District					Ŧ	
Download	able Rep	orts										
				_								
Acc	ess Stu	dents Inel	igible EL		1 1 82897	1				11 258		
A <	1	of 1	>	\triangleright	C	\odot	100%	۲		₽ -		Fino
ak, Ireac e		161 (a:	ofschool	year 2018-	2019)		A				Monday, I	December 3,
Student P	rofile	for C					51					
(as of scl	hool y	ear 20	18-2019	9)								
A Demogra						Attenda	nce					
- Demogra	pines					rittensa	nee					
Name	e: Gwal	k, Irene K	2					N	o Data Ava	ulable		
Grad	e: KK ²											
Gende	r: fema	le ²					-					
Ethnicity	r: unde	fined										
	,										Georgia Departmen	t of Education

Print Student Eligibility

		EL Sci	reener Form			
Full Name:	G 1e		Student GT	ID: 5 61		
OOB:	1 2012		School:	0415 -	ent of R-selection	
Form Status:	Screened		Last Updat	ed: 10/16/2018 11:17:	56 AM	
Submitted By:			Approved E	By:		
Birth Place:	United States		Primary La	nguage: Korean		
ate Entered to US Schools:	08/08/2018		Correspond Language:	dence		
Enrolled with nternational Franscripts:			Other Lang indicated u enrollment:	pon		
Data Source	Date Screened	Grade When Screened	Grade Cluster When Screened	PL/Raw Scores	Qualify for ESOL	
WIDA K MODEL	08/23/2018	KK		Writing PL :	No	
					Approver Elg Decision : No	
				Reading PL :		
				Listening PL : 5		
				Overall Composite PL : 5.5		
				Speaking PL : 6		





Equitable Services for Private School ES4PS



Offering a holistic education to **each and every child** in our state.

https://www.gadoe.org/School-Improvement/Federal-Programs/Pages/Allocations and Proportionate Share Archive.aspx

ESSA Equitable Services Requirement: SEA Notice of Allocation

An SEA must provide notice in a timely manner to appropriate private school officials in the State of the allocation of funds for educational services and other benefits under each ESEA program that an LEA has determined are available for eligible private school children, teachers and other educational personnel, and families. (ESEA sections 1117(a)(4)(C) and 8501(a)(4)(C).)

All information above is quoted from the Non-Regulatory Guidance: Fiscal Changes And Equitable Services Requirements Under the Elementary and Secondary Education Action of 1965 *ESEA) As Amended by the Every Student Succeds Act (2015) pges 23-26.





Ceenville 1	TKES/LKES	ES4PS PL	COMPACT TRACKY - 44		
		ES4PS PL	SI Dashboard	Logout	
board 👻 Scl	nool District		•		
System, School		ident Please Select	•	¥ [
	Season	Spring	~	r	
\sim	Fiscal Year	2019,2018		1	

Georgia Department of Education

		vices 4	Private	SChOOIS (ES4P	°S) Admin ▼			User Man
School Year: 2	019 - 2020 🔻	District:			You are logg	ged in as: Dis	strict User	
Invitations Sum	mary			Form A Summary			Form B Summary	
Invitations Sum Total Invitations			0	Total Form A Sent:		5	Total Form B Sent:	0
	Sent:		0	Total Form A Sent: Form A School Signed O		5 3	Total Form B Sent: Form B School Signed Off:	0
Total Invitations Invitations Oper Invitations Acce	Sent: red: pted:		0	Total Form A Sent: Form A School Signed O Form A School & District	Signed Off:	3	Total Form B Sent: Form B School Signed Off: Form B School & District Signed Off:	0
Total Invitations Invitations Oper Invitations Acce	Sent: red:		0	Total Form A Sent: Form A School Signed O	Signed Off:	3	Total Form B Sent: Form B School Signed Off:	0
Total Invitations Invitations Oper Invitations Acce Percentage Invi	Sent: red: pted: tations Accepted:		0	Total Form A Sent: Form A School Signed O Form A School & District	Signed Off: trict Signed Off:	3	Total Form B Sent: Form B School Signed Off: Form B School & District Signed Off: Percentage School & District Signed Off:	0
Total Invitations Invitations Oper Invitations Acce Percentage Invi	Sent: red: pted: tations Accepted: Form A	ted (Paper Fr	0 0 0%	Total Form A Sent: Form A School Signed O Form A School & District Percentage School & Dis	Signed Off: trict Signed Off: Form B	3 1 20%	Total Form B Sent: Form B School Signed Off: Form B School & District Signed Off: Percentage School & District Signed Off: Allocations	0
Total Invitations Invitations Oper Invitations Acce Percentage Invi	Sent: red: pted: tations Accepted:		0 0 0%	Total Form A Sent: Form A School Signed O Form A School & District Percentage School & Dis	Signed Off: trict Signed Off:	3 1 20%	Total Form B Sent: Form B School Signed Off: Form B School & District Signed Off: Percentage School & District Signed Off:	0



SST – MTSS – GTSSS



Pilot – October 2019 Expand Pilot – January 2020 ETA – State Aug 2020



Offering a holistic education to **each and every child** in our state.

LDS Pa	rent Portal Su	pport TRL	SST	Usage	Reports	IIS Dashl
KES/LKES	PL Logo	ut				
istorical Da	ashboard 👻	Operational	Dashboa	ird 👻 S	chool: Distric	t
earch By GTI	D	Search By 1	lear, Syste	em, Schoo	ol, Grade and	Student
15.	Search	2020 🧹 🗆)undee Dist	rict	🗸 Scho	ol, Please Selec
nside <mark>r B</mark> est	Score No	~			Season	Spring
				7.		
					2	

Georgia Department of Education



Offering a holistic education to each and every child

in our state.

www.gadoe.org

f y o

@georgiadeptofed

youtube.com/georgiadeptofed



To get confirmation that you attended this session please complete the digital sign-in with QR code.

slds@doe.k12.ga.us email

slds.gadoe.org/Help website





Richard Woods, Georgia's School Superintendent | Georgia Department of Education | Educating Georgia's Future

73